Genie[®] GS[™]-2632 & GS-2646

Specifications

Models	GS-2632		GS-2646		
Measurements	US	Metric	US	Metric	
Working height max indoor ⁽¹⁾	32 ft 1 in	9.96 m	32 ft 1 in	9.96 m	
Working height max outdoor ⁽¹⁾	25 ft	7.79 m	25 ft 8 in	7.99 m	
\Lambda Platform height max indoor	26 ft 1 in	7.96 m	26 ft 1 in	7.96 m	
A Platform height max outdoor	19 ft	5.79 m	19ft 8in	5.99 m	
B Platform height - stowed	3 ft 11 in	1.19 m	3 ft 11 in	1.19 m	
C Platform length - outside	7 ft 5 in	2.26 m	7 ft 5 in	2.26 m	
C Platform length - outside, extended	10 ft 5 in	3.18 m	10 ft 5 in	3.18 m	
Slide-out platform extension deck - length	3 ft	0.91 m	3 ft	0.91 m	
Platform width - outside	32.9 in	0.84 m	3ft 10in	1.18 m	
Guardrail height	3 ft 7 in	1.10 m	3 ft 7 in	1.10 m	
Toeboard height	6 in	15 cm	6 in	15 cm	
Machine Height - stowed (folding rails)	7 ft 7 in	2.31 m	7 ft 7 in	2.31 m	
Machine Height - stowed (rails lowered)	6 ft 4 in	1.94 m	5 ft 7 in	1.70 m	
Length machine - stowed	8 ft	2.44 m	8 ft	2.44 m	
Length machine - stowed, extended	10 ft 11 in	3.33 m	10 ft 11 in	3.33 m	
() Width	32.2 in	0.82 m	3ft 10in	1.18 m	
🛈 Wheelbase	6 ft 1 in	1.85 m	6 ft 1 in	1.85 m	
• Ground clearance (center) - pothole guards retracted	5 in	12 cm	5 in	12 cm	
Ground clearance - pothole guards deployed	0.9 in	2.30 cm	0.9 in	2.30 cm	

Productivity

i i ouuoui iiiy				
Max. platform occupancy (in/out)	2	2/1 2/		/1
Lift capacity	500 lb	227 kg	1,000 lb	454 kg
Lift capacity - extension deck extended	250 lb	113 kg	250 lb	113 kg
Max. platform drive height	26 ft 1 in	7.96 m	26 ft 1 in	7.96 m
Drive speed - stowed	2.0 mph	3.2 km/h	2.0 mph	3.2 km/h
Drive speed - raised	0.5 mph	0.8 km/h	0.5 mph	0.8 km/h
Gradeability - stowed ⁽²⁾	25 %		25 %	
Turning radius - inside/outside	0/7 ft	0/2.13m	0/7 ft 6 in	0/2.29 m
Lifting speed - raise/lower	43/3	33 sec	41/3	0 sec
Tilt sensor activation (front to back/side to side)	3°/1.5° 3°		1.5°	
Tires - solid non-marking	15×5 in	38×13 cm	15×5 in	38×13 cm

Power					
Power - FLA	24V DC (4×6V 210Ah)		24V DC (4×	6V 210Ah)	
Power - Lithium-Ion	24V DC (1×	24 V 90 Ah)	24V DC (1×	24V DC (1×24V 90Ah)	
Hydraulic tank capacity (E-Drive)	4 gal	15 L	4 gal	15 L	
Hydraulic tank capacity (hydraulic drive)	4.5 gal	17L	-		

Weight⁽³⁾ and Floor Loading⁽⁴⁾

Weight	4,729 lb	2,145 kg	4,346 lb	1,971 kg
Weight max. (adding all possible options)	4,900 lb	2,223 kg	4,542 lb	2,060 kg
Tire load max.	1,820 lb	826 kg	2,127 lb	965 kg
Tire contact pressure	119 psi	824 kPa	124.6 psi	935 kPa
Occupied floor pressure	270 psf	12.91 kPa	192 psf	9.83 kPa

Sound and Vibration Levels

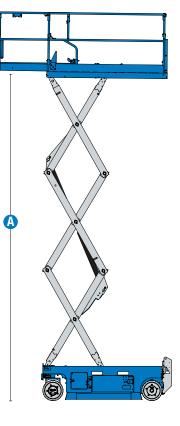
Sound Pressure level (ground workstation)	<70	dBA	< 70	dBA
Sound Pressure level (platform workstation)	<70	< 70 dBA		dBA
Vibrations	< 8 ft 2 in/s ²	$< 2.5 m/s^2$	< 8 ft 2 in/s ²	$< 2.5 m/s^2$

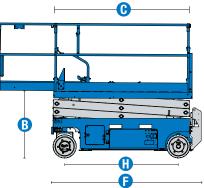
(1) The metric equivalent of working height adds 2 m to platform height. US adds 6 ft to platform height.

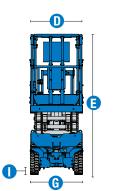
(2) Gradeability applies to driving on slopes and may vary depending on options and machine configurations. See operator's manual for details regarding slope ratings.
(3) Weight refers to standard configuration and may vary depending on options and/or country standards.

(4) Floor loading information is approximate and may vary depending on options and machine configurations. It should be used only with adequate safety factors.









Genie® GS[™]-2632 & GS-2646

SKU: Standard Model

- GS2632E1AE0003: GS-2632, E-Drive
- GS263201AE0007: GS-2632, Hydraulic drive
 - * Build to Order

Bt0
V
0
0
0
0
V
V
~
V
\circ
0
V
\checkmark
~
V
V
V
V
V
V
V
0
0
0
0
0
0
~
V
V
V
~
V
~
V
V
~
~





Indoor & Outdoor Use Side Forklift Pockets

SKU: Standard Model

• GS264601AE0003: GS-2646, E-Drive

Optional E-Drive



Genie Genuine Accessories⁽¹⁾

- Lift Tools Productivity Tools
- Lift Connect Telematics
- Tech Pro Link Handheld Device

(1) More accessories available from Genie Genuine Parts.

Product specifications are subject to change without notice or obligation. Photographs and/or drawings herein are for illustrative purposes only. Refer to the appropriate Operator's Manual for instructions on proper equipment use. Failure to follow instructions in the Operator's Manual may result in serious injury or death. The only warranty applicable to our equipment is the standard written warranty applicable to the particular product and sale and we make no other warranty, express or implied. Products and services listed may be trademarks, service marks or trade names of Terex Corporation and/or their subsidiaries in the USA and many other countries. Terex, Genie, Quality By Design, Xtra Capacity, Lift Power, Lift Guard, Lift Tools, Lift Connect and Tech Pro Link are registered trademarks of Terex Corporation or its subsidiaries. 01/24



